## **BeautiBond®**



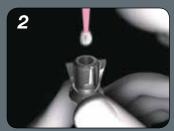
THE SCIENCE BEHIND THE BOND



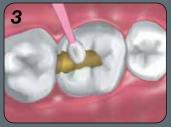
# Beauth 0.1



1. Snap off the Cap



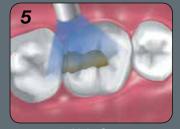
2. Insert a Brush to Dispense



**3. Apply BeautiBond** leave on for 10 seconds



4. Air-dry
blow gently without scattering
for 3 seconds – strongly
for 2-3 seconds more



5. Light Cure halogen light for 10 seconds LED light for 5 seconds



6. Fill with Composite Material



## Complementary Products

### Beautifil® II



Available in tips and syringes

Beautifil II is a nano-hybrid composite with fluoride release and recharge. A highly aesthetic dental material for all classes of restorations.

- Supported by 8 year clinical study by University of Florida
- Exceptional radiopacity
- Outstanding handling characteristics







#### 18 NAL LANASI 2015 Top Flowable Composite - High Viscosity







NOW IN BOTTLES!





#### Beautifil Flow Plus®



Available in tips and syringes

Beautifil Flow Plus is the next step in the evolution of restorative materials, combining the delivery of a flowable and the strength, durability, and aesthetics equal to or better than leading hybrid composites.

- Indicated in classes I, II, III, IV & V
- Physical properties rival hybrids
- Stackable & sculptable; stays put
- Self-polishing "leveling-effect"